MR--04278

PUBLICATION NUMBER PL--04171--06

ACU



# PUMP MODELS

S3A1-230V 1P, S3A1-230V 3P,

S3A1-460V 3P, S3A1-575V 3P

MANUAL PART 2 of 3

PARTS
LIST
WITH
PERFORMANCE CURVE

PL--04171 S SERIES PUMP

#### PERFORMANCE CURVE - SECTION A

# RECORDING MODEL AND SERIAL NUMBERS

Please record the pump model and serial number in the spaces provided below and in the separate <u>Installation/Operation Manual</u> accompanying your pump. Your Gorman-Rupp distributor needs this information when you require parts or service.

Pump Model:	
Serial Number:	

#### WARRANTY INFORMATION

The pump warranty is provided as part of Gorman-Rupp's support program for customers who operate and maintain their equipment as described in this manual and other accompanying literature. Please note that should the equipment be abused or modified to change its performance beyond the original factory specifications, the warranty will become void and any claim will be denied.

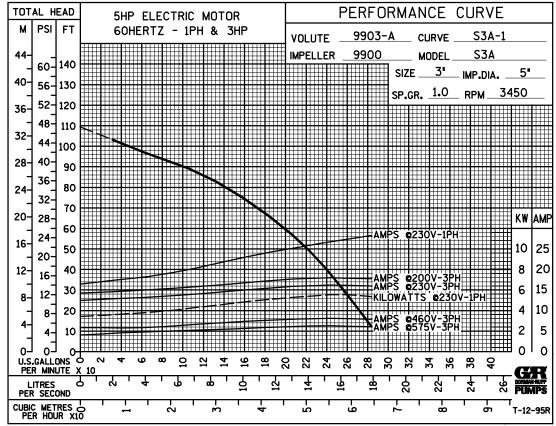
#### **PERFORMANCE CURVES**

The performance curve below is based on 70°F (21°C) clear water at sea level. Since pump installations are seldom identical, your performance may be different due to such factors as viscosity, specific gravity, elevation, temperature, and impeller trim.

If your pump serial number is followed by an "N", your pump is **NOT** a standard production model. Contact the Gorman-Rupp Company to verify performance or part numbers.



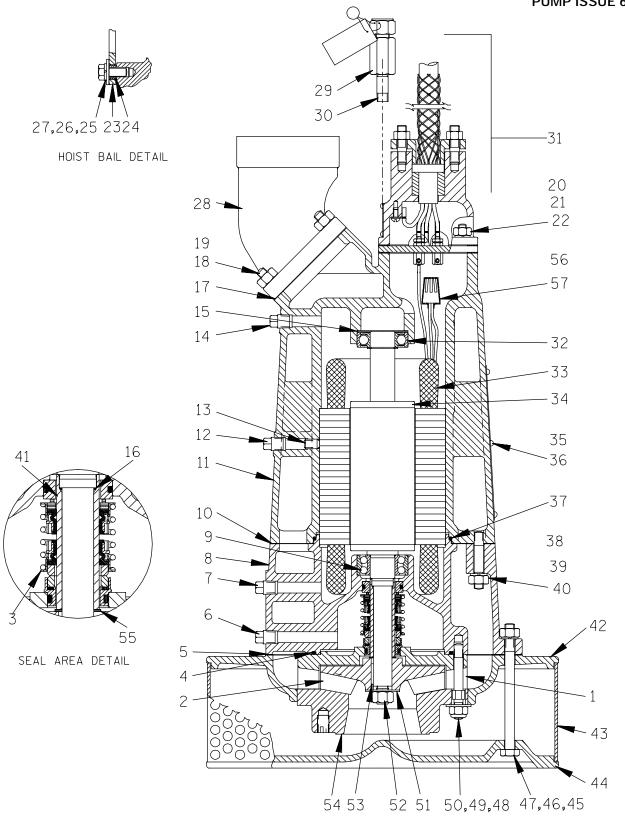
Pump speed and operating condition points must be within the continuous performance range shown on the curve(s).



Performance Curve - Model S3A1-230V 1P, -230V 3P, -460V 3P, -575V 3P

PARTS LIST MANUAL PAGE A -- 1

S/N 1204480 UP PUMP ISSUE 6



## THE GORMAN-RUPP COMPANY • MANSFIELD, OHIO

 $\textbf{GORMAN-RUPP OF CANADA LIMITED} ~ \textbf{ST. THOMAS, ONTARIO, CANADA} \quad \textbf{Printed in U.S.A.}$ 

ACU

#### S/N 1204480 UP

#### **PUMP ISSUE 6**

If your pump serial number is followed by an "N", your pump is NOT a standard production model. Contact the Gorman-Rupp Company to verify part numbers.

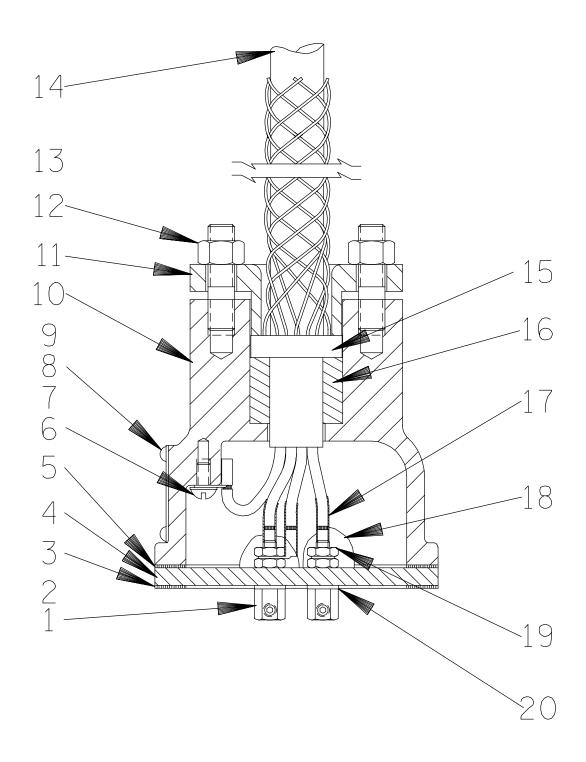
ITEM DADT NAME	DADT	N 4 2 T 12	OT./	ITEM DADT NAME DADT	0.77.4
ITEM PART NAME NO.	PART NUMBER	MAT'L CODE	QTY	ITEM PART NAME PART MAT'L NO. NUMBER CODE	QTY
1 DIFFUSER	9903A	11030	1	46 HEX NUT D06 15991	4
2 * IMPELLER	9900	1101H	1	47 LOCKWASHER J06 15991	4
3 ★ SEAL ASSY	46512-044		1	48 STUD 9913 17000	3
4 ★ INTERMEDIATE O-RING	S1462		1	49 WASHER KB06 17000	3
5 * STRAINER PLATE GSKT	8743G	20000	1	50 NYLON LOCKNUT BC06 17000	3
6 SEAL CAVITY	P04	17000	1	51 FLAT WASHER KB08 17000 52 HVY IMPELLER NUT 22561-145	1 1
DRAIN/FILL PLUG			Ì		1
7 MTR HSG DRAIN PLUG	P04	17000	1	53 * IMPELLER KEY N0303 1/2 17000 54 SUCTION HD ASSY 42111-424	1
8 INTERMEDIATE	8743A	13040	1	55 * IMP ADJ SHIM SET 2Y 17090	1
9 * LOWER BALL BEARING	S1457		1	56 CONNECTOR	1
10 * MTR HOUSING GSKT	8430G	20000	1	- 230V 1P & 575V 3P DOES NOT APPLY	
11 MOTOR HOUSING	04005	400:-	_	-230V 17 & 373V 31 BOLS NOT ALTER	1
-230V 1P	8430B	13040	1	-460V 3P S1718	3
-230V, 460V, & 575V 3P	8430A	13040	1 1	57 HEAT SHRINK TUBE	
12 PIPE PLUG 13 ALLEN HD SETSCREW	P04 GA0603	17000 15990	1	-230V 1P & 575V 3P DOES NOT APPLY	
14 PIPE PLUG	P04	17000	1	-230V 3P 31411-235 19450	1
15 BRG WAVE WASHER	S1592		1	-460V 3P 31411-235 19450	3
16 * SLEEVE O-RING	S1372		REF	NOT CHOWN	
17 * DISCH FLANGE GASKET	7196GA	20000	1	NOT SHOWN:	
18 STUD	C0606	15991	4	CONTROL BOX ASSY -230V 1P 27511-106	1
19 HEX NUT	D06	15991	4	-230V 1P 27511-106 -230V 3P 27515-563	1
20 STUD	C0506	15991	4	-230V 3P 2/515-563 -460V 3P 27515-561	1
21 HEX NUT	D05	15991	4	-460V 3P 27515-561	1
22 LOCKWASHER	J05	15991	4	IMPELLER PULLER 10285	1
23 HOIST BAIL	9268	1500V	1	CABLE TIE 27111-212	1
24 BUSHING	9562	15991	2	MOTOR VOLTAGE TAG	
25 HEX HD CAPSCREW	B0804	15991	2	-230V 1P 38816-098	1
26 LOCKWASHER	J08	15991	2	-230V 3P 38816-094	1
27 FLAT WASHER	KE08	15991	2	-460V 3P 38816-093	1
28 DISCHARGE ELBOW	11357	13040	1	-575V 3P 38816-128	1
29 * RELIEF VALVE ASSY	46431-609	 15070	1	MOTOR PLATE	
30 HVY PIPE NIPPLE 31 TERMINAL HOUSING	THA0406 47367-041	15079 	1 1	-230V 1P & 575V 3P DOES NOT APPLY	4
AND CABLE ASSY				-230V 3P & 460V 3P 10436 17000 DRIVE SCREW	1
32 * UPPER BALL BEARING	S1458		1	- 230V 1P & 575V 3P DOES NOT APPLY	,
33 STATOR	A7112 007		1	- 230V 3P & 460V 3P BM#04-03 17000	4 1
–230V 1P –230V 3P & 460V 3P	47113-807 47113-808		1 1	SUB PUMP OIL 9568 HEATER PACK	1
-230V 3P & 460V 3P -575V 3P	47113-808 47113-809		1	– 230V 1P DOES NOT APPLY	
34 * ROTOR W/SHAFT	11111111117		'	-230V 1P DOES NOT APPLY -230V 3P 27521-205	1
-230V 1P	47112-803		1	-460V 3P 27521-203	1
– 230V TP – 230V, 460V, & 575V 3P	47112-803		1	-575V 3P 27521-208	1
35 NAME PLATE	2613CY	17020	1		
36 DRIVE SCREW	BM#04-03	17000	6	OPTIONAL:	
37 * INTERMEDIATE O-RING	S1462		1	REPAIR GSKT SET 11000C	1
38 STUD	C0609	17000	6	STAGING ADAPTOR KIT 48272-003	1
39 HEX NUT	D06	17000	6		
40 LOCKWASHER	J06	17000	6	LIQUID LEVEL DEVICES:	
41 <sup>★</sup> SHAFT SLEEVE	8742A	17030	1	DIAPHRAGM TYPE GRP48-03 or GRP48-06	
42 STRAINER PLATE	8737	13040	1	FLOAT TYPE 27471-180	1
43 STRAINER SCREEN	8753	1500V	1	120V LIQ LVL CONTROL	1
44 BASE PLATE	8738	13080	1	-230V 1P No Longer Avail -230/460/575/3P 27521 - 322	1 1
45 HEX HD CAPSCREW	B0620	15991	4	-230/460/575/3P 27521-322	ı

<sup>\*</sup> INDICATES PARTS RECOMMENDED FOR STOCK

### THE GORMAN-RUPP COMPANY • MANSFIELD, OHIO

GORMAN-RUPP OF CANADA LIMITED • ST. THOMAS, ONTARIO, CANADA Printed in U.S.A.

S/N 1204480 UP PUMP ISSUE 6



# THE GORMAN-RUPP COMPANY • MANSFIELD, OHIO

GORMAN-RUPP OF CANADA LIMITED • ST. THOMAS, ONTARIO, CANADA Printed in U.S.A.

ACU

S/N 1204480 UP PUMP ISSUE 6

#### **Terminal Housing And Cable Assembly**

If your pump serial number is followed by an "N", your pump is **NOT** a standard production model. Contact the Gorman-Rupp Company to verify part numbers.

ITEM NO.		PART NAME	PART NUMBER	MAT'L CODE	QTY
1		TERMINAL	11181	14100	3
2		ALLEN HEAD SETSCREW	GA#10-01S	15991	3
3	*	LOWER TERMINAL PLATE GASKET	10321G	20000	1
4		TERMINAL PLATE	10320A	23010	1
5	*	UPPER TERMINAL PLATE GASKET	10321G	20000	1
6		ROUND HEAD MACHINE SCREW	X#10-01 1/2	14990	1
7		T TYPE LOCK WASHER	AK#10	15991	1
8		INFORMATION PLATE	38816-047	17990	1
9		DRIVE SCREW	BM#04-03	17000	4
10		TERMINAL HOUSING	10757	13040	1
11		TERMINAL CAP	10756B	13040	1
12		STUD	C0606	15991	2
13		HEX NUT	D06	15991	2
14	*	CABLE ASSEMBLY	9166H		1
15	*	CABLE GRIP	11227B		1
16	*	GLAND BUSHING	10758F	19100	1
17		HEAT SHRINK TUBE	31411-203	19530	3
18		1 OZ RTV SEALANT	18771-106		1
19		HEX NUT	D#10	14990	6
20		DYNA-SEAL WASHER	S1590		3
OPTIONA	AL:				
		HEAT SHRINK TERMINAL KIT	48315-008		1
		TERMINAL HOUSING W/75 FT CABLE	47367-044		1
		-75 FOOT CABLE ASSY	9166A		1

<sup>\*</sup> INDICATES PARTS RECOMMENDED FOR STOCK

## THE GORMAN-RUPP COMPANY • MANSFIELD, OHIO

# For U.S. and International Warranty Information, Please Visit www.grpumps.com/warranty or call:

U.S.: 419-755-1280 International: +1-419-755-1352

For Canadian Warranty Information,
Please Visit www.grcanada.com/warranty
or call:
519-631-2870